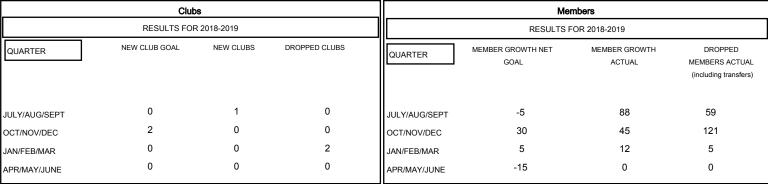


MONTHLY MEMBERSHIP PROGRESS REPORT

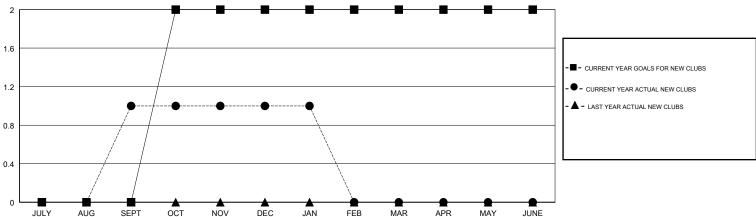
District 201N5

Results as of: 01/31/2019

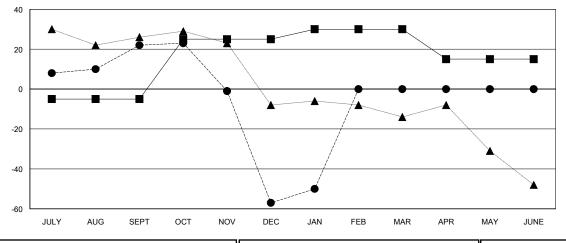
GMT: ANN ELDRIDGE LOCATION AUSTRALIA GMT CA



GOALS AND ACTUAL NEW CLUBS CUMULATIVE



GOALS AND ACTUAL MEMBERS CUMULATIVE



-■- MEMBER GROWTH NET GOAL
- ● - MEMBER GROWTH ACTUAL
- ▲ - LAST YEAR MEMBERSHIP ACTUAL

DROPPED CLUBS: 2	
DROPPED MEMBERS	
DECEASED	4
CLUB CANCELLED	0
OTHER	181
TOTAL	185

39 CLUBS OF 75 ADDED 1 OR MORE			
NEW MEMBERS			
INEW INEINIBERS			

FEMALE	519 (34.49%)
Women Percentage	e Fiscal Year Goal: 45%
TOTAL FAMILY UNIT	MEMBERS

GENDER DISTRIBUTION

MALE

CLICK HERE FOR CUMULATIVE
MEMBERSHIP DATA

FAMILY MEMBERS PAYING HALF 100 DUES

986 (65.51%)

195